







Forest control system in Serbia

Timber Regulation Enforcement Exchange
April 5-8, 2015
Prague, Czech Republic

NFI forest conditions (without K&M)



Forest area: 2,252,400 ha; (29.1%)

0.30 ha/capita

Volume: 362.5 mil m³; 160.9 m³/ha

49 m³/capita

Increment: 9.079 mill m³; 4.0 m³/ha

1.23 m³ /capita

Ownership	ha	%	
Public	1.194.000	53,0	
Private	1.058.400	47,0	
TOTAL	2.252.400	100,0	

PFO: ~ 1,000,00**0**

Average property: 1.1 ha

Average forest plots: 0.2 ha

Source: National Forest Inventory, 2008.

Official wood removals in Serbia

	State forests		Private forests				
Assortment Structure	Deciduous forests (1,000 m³)	Coniferous forests (1,000 m³)	Total (1,000 m³)	Deciduou s forests (1,000 m³)	Coniferous forests (1,000 m³)	Total (1,000 m³)	TOTAL (1,000 m³)
Technical wood	720	223	943	124	88	212	1,155
Fuelwood	1,230	0	1,230	294	0	294	1,524

2014	State forests (1,000 m³)	Private forests (1,000 m³)	Total (1,000 m ³)
Serbia	2,173	506	2,679

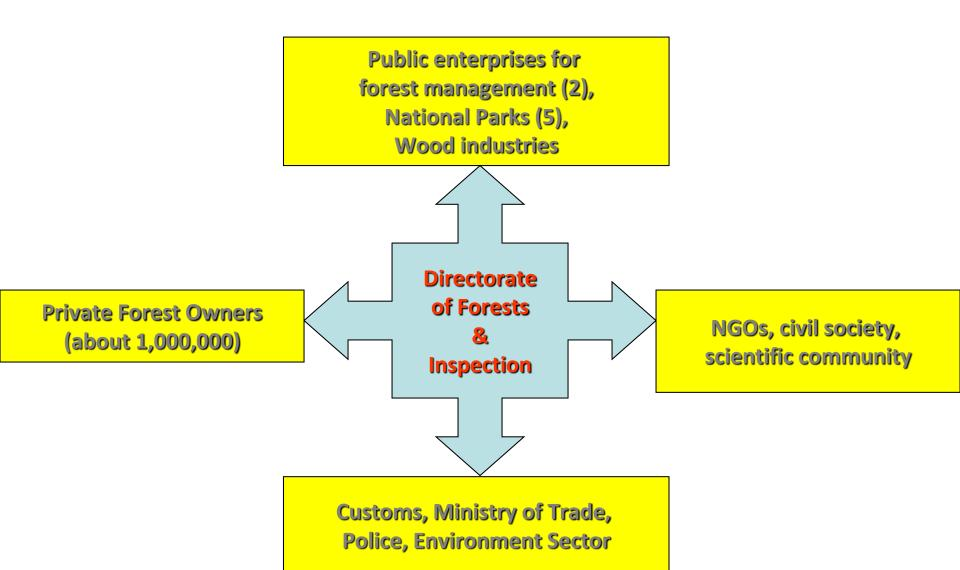
Source: Statistical Office of RS

EXPORT/IMPORT

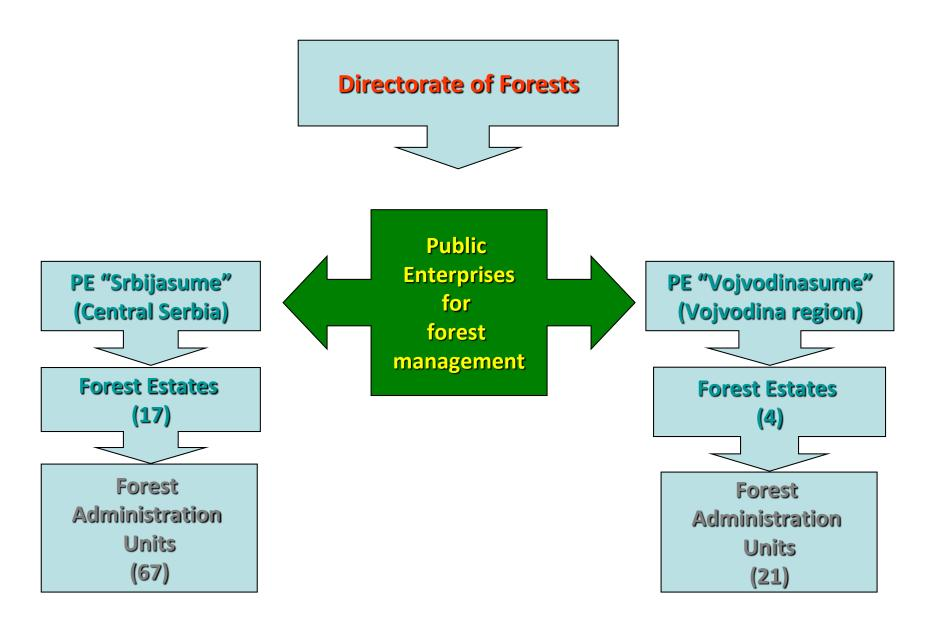
	2014				
ASORTMENTS	EXPORT		IMPORT		
	1,000 m ³	1,000 USD	1,000 m ³	1,000 USD	
FUELWOOD	26	1,077	16	396	
INDUSTRIAL ROUNDWOOD (broadleaves & conifers)	27	7,013	108	5,710	
CONIFERS SAWN TIMBER	4	704	215	37,715	
BROADLEAVES SAWN TIMBER	145	50,368	48	27,494	
VENEER	25	8,167	6	9,304	
PLYWOOD	11	7,168	5	4,854	
PARTICLEBOARD	120	28,843	138	54,422	
MDF BOARD	4	2,272	74	26,023	
FIBERBOARD	24	9,654	30	15,090	
WOOD PELETS (tons)	89	18,953	3	421	
TOTAL	386 m³/89t	134,219	640 m ³ /3t	181,429	

EXPORT COUNTRIES: Italy, B&H, Egypt, China, Greece, UAE, Montenegro. IMPORT COUNTRIES: Austria, Germany, B&H, Montenegro, Romania, Slovakia, Russia.

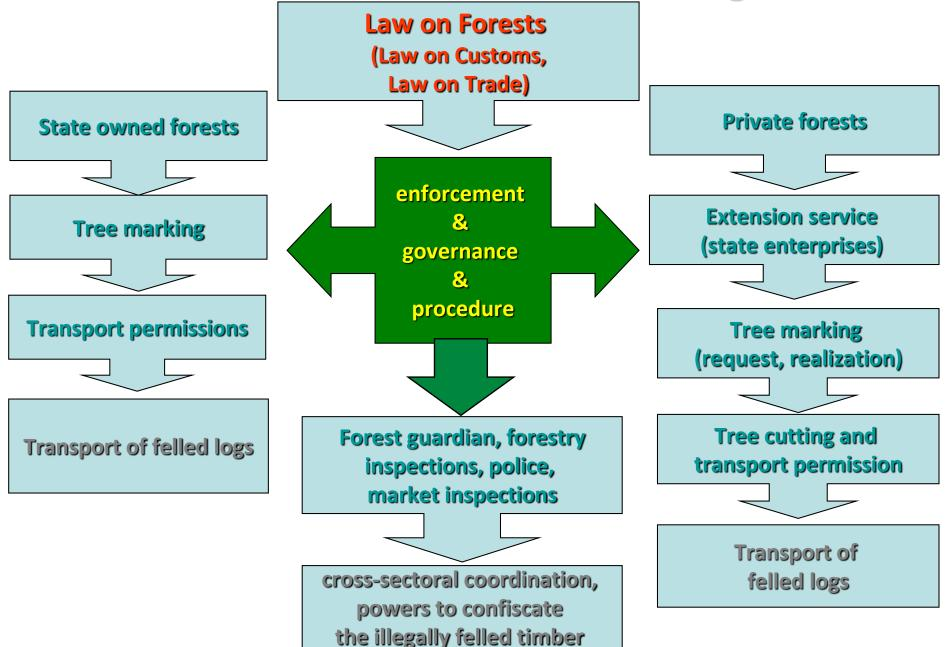
Stakeholders



Organization of management of forests



Forest law enforcement and governance



Forestry inspection activities

Record in 2015:

- 9,751 inspectors control,
- 1,459 claims for starting of court procedure submitted,
- 1,153 claims for violations,
- 20 claims for economic offense,
- 113 claims for crime cases.

Note: Inspection activities are not included other forms of illegal actions: illegal capture of state property, illegal construction, etc.

No.	Activity type	Prosecuted	Punished	%
1.	Control	9,751	-	-
2.	Court procedure claims	1,459	-	-
3.	Violation claims	1,153	276	24
4.	Economis offense claim	20	5	25
5.	Crime claims	113	1	1

Source: Directorate of Forests, 2016

Discussion

- slow improving enforcement;
- governance democratization on stand-by;
- EUTR issues in initial phase;
- due-diligence system not present in large extent, yet;
- difficulties of cross-sectoral cooperation;
- illegal logging vs. unregistered logging
- institutional representation of wood industry sector (Directorate of Forests?)

Thank you for your attention!



Dušan Jović, senior adviser Republic of Serbia Ministry of Agriculture and Environmental Protection

Directorate of Forests

dusan.jovic@minpolj.gov.rs